TRUS=AL TSP TSPVO CE

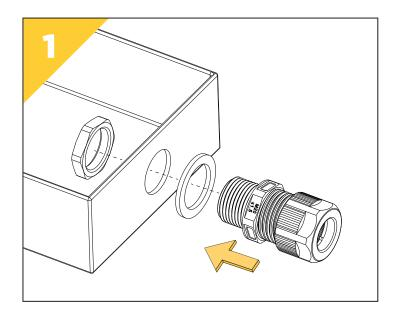


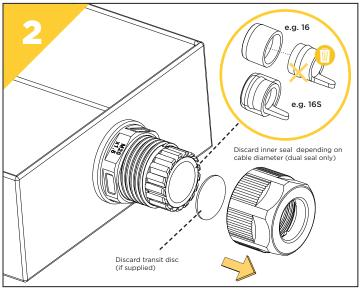




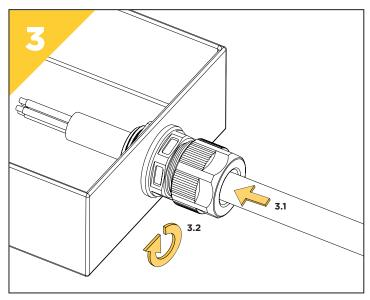


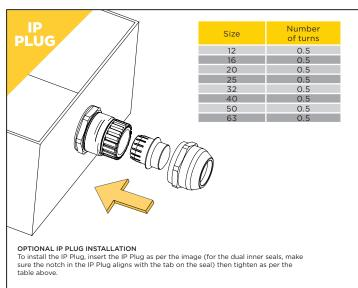






Cable Gland Size	Hex Size (mm)	Cable Diameter (mm)		Number of Turns	
		Min	Max	On Min Cable	On Max Cable
12	15	3	6.5	1.50	1.00
16S	19	3	7	1.75	1.25
16		6	10	1.75	0.75
20S	24	5	10	1.75	1.00
20		9	14	1.50	0.75
25S	30	9	15.5	1.50	0.75
25		12.5	18	1.75	0.75
32S	40	12.5	19	2.50	1.25
32		17	25	2.00	0.50
40S	50	19	27	2.00	0.50
40		24	32	2.00	0.75
50S	58	22	32	1.75	0.75
50		28	38	1.75	0.50
63S	68	28	39	2.00	1.00
63		37	48	2.00	0.50





INSTALLATION NOTES:

ENTRY THREADS: PRODUCT SIZE: 12 = M12 1/4", 16 = M16 3/8", 20 = M20 1/2", 25 = M25 3/4", 32 = M32 1", 40 = M40 1-1/4", 50 = M50 1-1/2", 63 = M63 2"

ENTRY THREAD LENGTHS: STANDARD 12, 16 = 9mm, 20, 25 = 10mm, 32, 40, 50 = 12mm, 63 = 15mm

MAXIMUM CLEARANCE HOLE SIZE: 12 - 25 = 0.2mm, 32 - 40 = 0.3mm, 50 - 63 = 0.4mmm ABOVE THE MAJOR THREAD DIAMETER

